

# Technical Data Sheet 1206 Package Phototransistor

#### Features

- Fast response time
- High photo sensitivity
- Small junction capacitance
- Pb free
- The product itself will remain within RoHS compliant version.





### Descriptions

• PT15-21C/TR8 is a phototransistor in miniature SMD package which is molded in a water clear with flat top view lens. The device is Spectrally matched to visible and infrared emitting diode.

### Applications

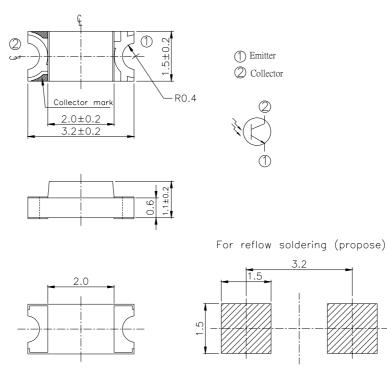
- Miniature switch
- Counters and sorter
- Position sensor
- Infrared applied system

#### **Device Selection Guide**

LED Part No.	Chip	Lens Color	
	Material		
РТ	Silicon	Water clear	



# **Package Dimensions**



**Notes:** 1.All dimensions are in millimeters 2.Tolerances unless dimensions ±0.1mm

# Absolute Maximum Ratings (Ta=25°C)

Parameter	Symbol	Rating	Units
Collector-Emitter Voltage	V <sub>CEO</sub>	30	V
Emitter-Collector-Voltage	V <sub>ECO</sub>	5	V
Collector Current	I <sub>C</sub>	20	mA
Operating Temperature	T <sub>opr</sub>	-25 ~ +85	°C
Storage Temperature	T <sub>stg</sub>	-40 ~ +85	°C
Soldering Temperature	$T_{sol}$	260	°C
Power Dissipation at(or below)	Pc	75	mW
25°C Free Air Temperature			

**Notes:** \*1:Soldering time  $\leq$  5 seconds.



# Electro-Optical Characteristics (Ta=25°C)

Parameter	Symbol	Condition	Min	Тур	Max	Unit
Rang Of Spectral Bandwidth	λ 0.5		400		1100	nm
Wavelength Of Peak Sensitivity	λp			940		nm
Collector-Emitter Breakdown Voltage	BV <sub>CEO</sub>	$I_C=100 \ \mu A$ Ee=0mW/cm <sup>2</sup>	30			V
Emitter-Collector Breakdown Voltage	BV <sub>ECO</sub>	$I_E=100 \ \mu A$ Ee=0mW/cm <sup>2</sup>	5			V
Collector-Emitter Saturation Voltage	V <sub>CE (sat)</sub>	I <sub>C</sub> =2mA Ee=1m W/cm <sup>2</sup>			0.4	V
Collector Dark Current	I <sub>CEO</sub>	V <sub>CE</sub> =20V Ee=0mW/cm <sup>2</sup>			100	nA
On State Collector Current	I <sub>C(ON)</sub>	V <sub>CE</sub> =5V Ee=1mW /cm <sup>2</sup>	0.1	0.3		mA
Rise Time	t <sub>r</sub>	V <sub>CE</sub> =5V		15		
Fall Time	t <sub>f</sub>	$I_{C}=1mA$ $R_{L}=1000\Omega$		15		$\mu$ S



### **Typical Electro-Optical Characteristics Curves**

Fig.1Collector Power Dissipation vs.

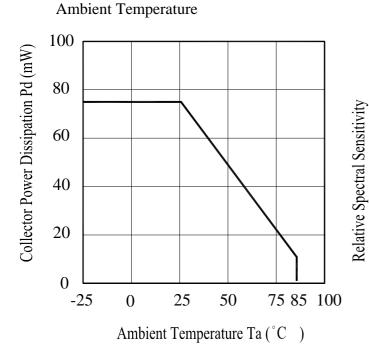




Fig.2 Spectral Sensitivity

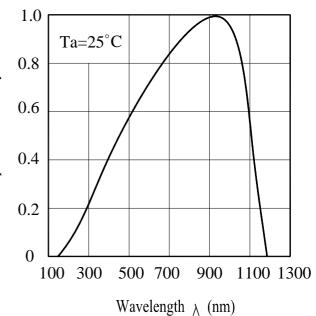
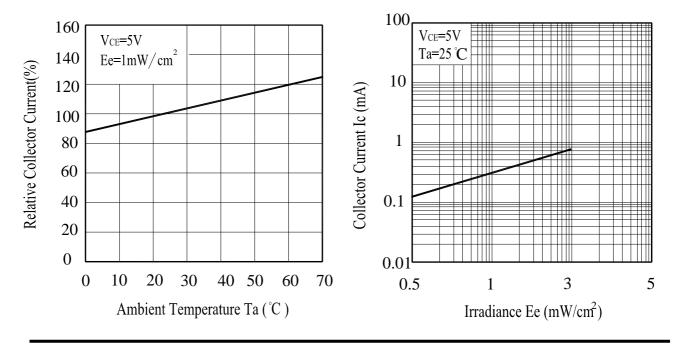


Fig.4 Collector Current vs.

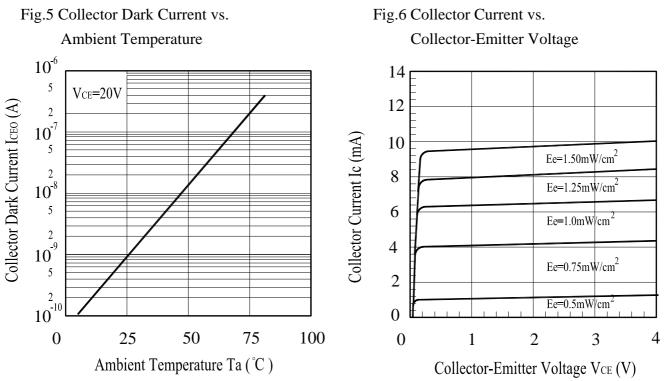
### Irradiance



Everlight Electronics Co., Ltd. Device No : DTT-152-001 http://www.everlight.com Prepared date : 07-20-2005 Rev 2 Page: 4 of 10 Prepared by : Jaine Tsai



### **Typical Electro-Optical Characteristics Curves**



Everlight Electronics Co., Ltd. Device No : DTT-152-001 http://www.everlight.com Prepared date : 07-20-2005 Rev 2 Page: 5 of 10 Prepared by : Jaine Tsai

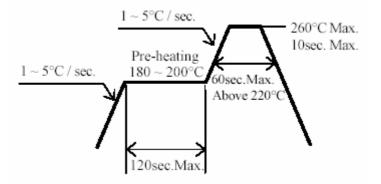


#### **Precautions For Use**

1. Over-current-proof

Customer must apply resistors for protection, otherwise slight voltage shift will cause big current change ( Burn out will happen ).

- 2. Storage
  - 2.1 Do not open moisture proof bag before the products are ready to use.
  - 2.2 Before opening the package, the LEDs should be kept at  $30^{\circ}$ C or less and 90% RH or less.
  - 2.3 The LEDs should be used within a year.
  - 2.4 After opening the package, the LEDs should be kept at  $30^{\circ}$ C or less and 70%RH or less.
  - 2.5 The LEDs should be used within 168 hours (7 days) after opening the package.
  - 2.6 If the moisture absorbent material (silica gel) has faded away or the LEDs have exceeded the storage time, baking treatment should be performed using the following conditions.
    Baking treatment : 60±5°C for 24 hours.
- 3. Soldering Condition
- 3.1 Pb-free solder temperature profile



- 3.2 Reflow soldering should not be done more than two times.
- 3.3 When soldering, do not put stress on the LEDs during heating.
- 3.4 After soldering, do not warp the circuit board.

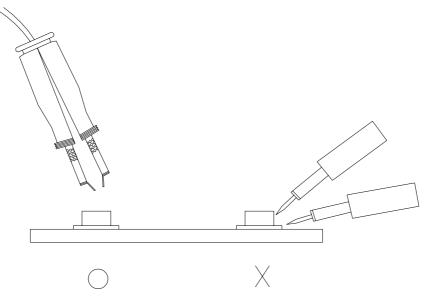


#### 4.Soldering Iron

Each terminal is to go to the tip of soldering iron temperature less than  $280^{\circ}$ C for 3 seconds within once in less than the soldering iron capacity 25W. Leave two seconds and more intervals, and do soldering of each terminal. Be careful because the damage of the product is often started at the time of the hand solder.

#### 5.Repairing

Repair should not be done after the LEDs have been soldered. When repairing is unavoidable, a double-head soldering iron should be used (as below figure). It should be confirmed beforehand whether the characteristics of the LEDs will or will not be damaged by repairing.





### **Reliability Test Item And Condition**

The reliability of products shall be satisfied with items listed below.

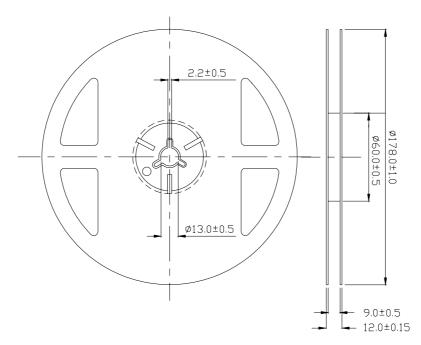
Confidence level : 90%

LTPD: 10%

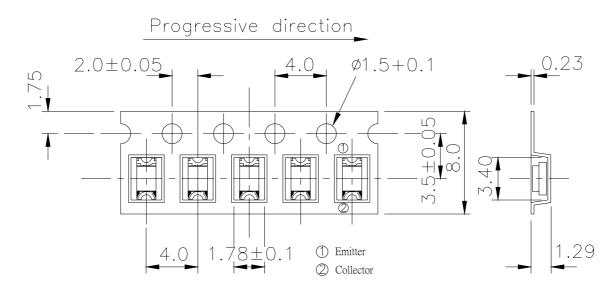
NO.	Item	Test Conditions	Test Hours/	Sample	Failure	Ac/Re
			Cycles	Sizes	Judgement	
					Criteria	
1	REFLOW	TEMP. ∶ 260°C±5°C	6Mins	22pcs		0/1
		5secs				
2	Temperature Cycle	$H:+100^{\circ}C$ 15mins	50Cycles	22pcs	$I_{C(ON)} \leq L \times 0.8$	0/1
		5mins				
		$L:-40^{\circ}C$ 15mins			L: Lower	
3	Thermal Shock	H :+100°C $\blacktriangle$ 5mins	50Cycles	22pcs	Specification	0/1
		▼ 10secs			Limit	
		$L:-10^{\circ}C$ 5mins				
4	High Temperature	TEMP. ∶ +100°C	1000hrs	22pcs		0/1
	Storage					
5	Low Temperature	<b>ТЕМР.</b> : -40°С	1000hrs	22pcs		0/1
	Storage					
6	DC Operating Life	V <sub>CE</sub> =5V	1000hrs	22pcs	]	0/1
7	High Temperature/	85°C / 85% R.H	1000hrs	22pcs		0/1
	High Humidity					



#### **Package Dimensions**



#### **Taping Dimensions**



#### Unit:mm

Everlight Electronics Co., Ltd. Device No : DTT-152-001 http://www.everlight.com Prepared date : 07-20-2005 Rev 2Page: 9 of 10Prepared by : Jaine Tsai



# **Packing Quantity Specification**

 $1.2000 Pcs/1 Volume \ , \ 1 Volume/1 Bag$ 

2.10Boxes/1Carton

# Label Form Specification



CPN: Customer's Production Number P/N : Production Number QTY: Packing Quantity CAT: Ranks HUE: Peak Wavelength REF: Reference LOT No: Lot Number MADE IN TAIWAN: Production Place

### Notes

- 1. Above specification may be changed without notice. EVERLIGHT will reserve authority on material change for above specification.
- 2. When using this product, please observe the absolute maximum ratings and the instructions for using outlined in these specification sheets. EVERLIGHT assumes no responsibility for any damage resulting from use of the product which does not comply with the absolute maximum ratings and the instructions included in these specification sheets.
- 3. These specification sheets include materials protected under copyright of EVERLIGHT corporation. Please don't reproduce or cause anyone to reproduce them without EVERLIGHT's consent.

*EVERLIGHT ELECTRONICS CO., LTD.* Office: No 25, Lane 76, Sec 3, Chung Yang Rd, Tucheng, Taipei 236, Taiwan, R.O.C Tel: 886-2-2267-2000, 2267-9936 Fax: 886-2267-6244, 2267-6189, 2267-6306 http://www.everlight.com

Everlight Electronics Co., Ltd. Device No : DTT-152-001 http://www.everlight.com Prepared date : 07-20-2005 Rev 2 Page: 10 of 10 Prepared by : Jaine Tsai